



Create Opportunities
We promise to know you and help you.

#### CLA – A Professional Services Firm

 A professional services firm with three distinct business lines

- Wealth Advisory
- Outsourcing
- Audit, Tax, and Consulting
- More than 6,500 professionals
- financial institutions

Offices coast to coast Serve more than 1,500

Investment advisory services are offered through CliftonLarsonAllen Wealth Advisors, LLC.



# **Cyber Security Services**

Information Security offered as specialized service offering for over 20 years

- ➤ Largest Credit Union Service Practice\*
- ➤ Penetration Testing and Vulnerability Assessment
  - > Black Box, Red Team, and Collaborative Assessments
- ➤IT/Cyber security risk assessments
- ➤IT audit and compliance (GLBA, FFIECI, CIS, etc...)
- > PCI-DSS Readiness and Compliance Assessments
- ➤ Incident response and forensics
- ➤ Independent security consulting
- ➤Internal audit support







➤ At last count... CLA was one of only 5 firms in the nation with all three of these designations/affiliations/capabilities

<sup>\*</sup>Callahan and Associates 2018 Guide to Credit Union CPA Auditors.




# C:\whoami





- "Professional Student"
- Science Teacher / Self Taught Computer Guy
- IT Consultant Project Manager IT Staff/Help Desk Hacker
- Assistant Scout Master (Boy Scouts)







# 2018 Breaches That Included Payment Cards



experienced a possible breach of their credit card information

















# **Skimmers - examples**





# **Skimmers - examples**

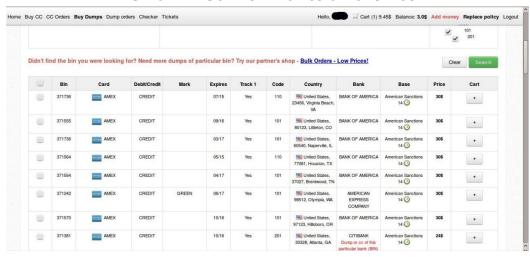




# **Marketplace for Stolen Information**

Attackers buy and sell data on cyber black market

"The Dark Web" - similar to amazon.com



#### **Exercise**

- Normally a 5 Minute exercise...
- Describe how your organization stores, processes, or transmits credit card information
- Think in terms of the steps/stages followed
  - Examples:
    - Accept payment information over the phone
    - Members make payments online
    - ♦ Receive payment information in the mail
    - Member statements are sent/stored/reviewed by member services reps
- End Goal is to understand "where the card data lives"

### **Exercise – QUESTIONS**

- Do you accept CC payment "in-person"?
- Do you accept CC payment over the phone?
- Do you accept CC payment via a website?
- Do you rely on a 3<sup>rd</sup> party/vendor to host or manage any of your data systems?
- Do you store or process CC data for someone else?
- Do you have instant issue capabilities?
- Are ATM machines "on your network"?



#### **PCI - DSS Overview**

A Long Time Ago...
In a Place Far Far Away...

#### Overview – PCI DSS

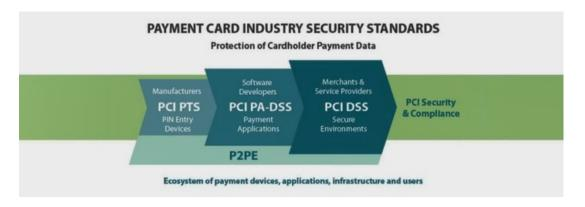
Each major card brand had its own separate criteria for implementing credit card security.

Merchants and processors who accepted multiple brands of cards needed to have a separate compliance program for each.

- Visa's Cardholder Information Security Program
- MasterCard's Site Data Protection
- American Express' Data Security Operating Policy
- Discover's Information Security and Compliance
- JCB's Data Security Program

# The PCI Security Standards

- In 2006, the major payment card brands formed the Payment Card Industry Security Standards Council (PCISSC).
- This council developed and has continually updated the Data Security Standard (DSS) that all merchants must adhere to worldwide.
- The DSS is a set of 12 detailed requirements that ensure maximum payment card security.





# PCI DSS Requirements "The Digital Dozen"

#### PCI Data Security Standard - High Level Overview

Build and Maintain a Secure Network and Systems	1. 2.	Install and maintain a firewall configuration to protect cardholder data Do not use vendor-supplied defaults for system passwords and other security parameters
Protect Cardholder Data	3. 4.	Protect stored cardholder data Encrypt transmission of cardholder data across open, public networks
Maintain a Vulnerability Management Program	5. 6.	Protect all systems against malware and regularly update anti-virus software or programs  Develop and maintain secure systems and applications
Implement Strong Access Control Measures	7. 8. 9.	Restrict access to cardholder data by business need to know Identify and authenticate access to system components Restrict physical access to cardholder data
Regularly Monitor and Test Networks	10. 11.	Track and monitor all access to network resources and cardholder data Regularly test security systems and processes
Maintain an Information Security Policy	12.	Maintain a policy that addresses information security for all personnel



# **Cardholder Data (CHD)**

#### The PCI DSS defines CHD to be:

"At a minimum, cardholder data consists of the full PAN. Cardholder data may also appear in the form of the full PAN plus any of the following: cardholder name, expiration date and/or service code."

- PAN Acronym for "primary account number" and also referred to as
   "account number." Unique payment card number (typically for credit or debit
   cards) that identifies the issuer and the particular cardholder account
- Service Code Three-digit or four-digit value in the magnetic-stripe that follows the expiration date of the payment card on the track data. It is used for various things such as defining service attributes, differentiating between international and national interchange, or identifying usage restrictions.
- SAD Acronym for "sensitive authentication data." Security-related information (including but not limited to card validation codes/values, full track data (from the magnetic stripe or equivalent on a chip), PINs, and PIN blocks) used to authenticate cardholders and/or authorize payment card transactions.



# **Cardholder Data Environment (CDE)**

The PCI DSS defines the CDE to be "the people, processes and technology that store, process or transmit cardholder data or sensitive authentication data, including any connected system components."

- Store when cardholder data is inactive or at rest (e.g., located on electronic media, system component memory, paper, etc...)
- Process when cardholder data is actively being used by a system component (e.g., entered, edited, manipulated, printed, viewed, etc...)
- Transmit when cardholder data is being transferred from one location to another (e.g., data in motion)

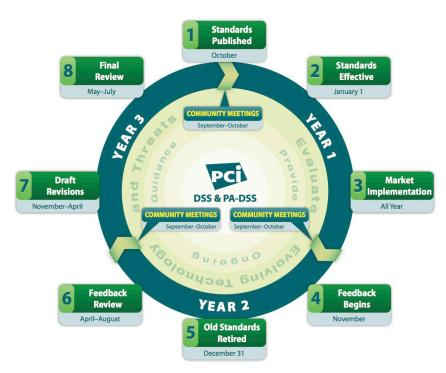


#### **PCI DSS Timeline**

- Version 1.0 December 15, 2004
- Version 1.1 September 6, 2006
- Version 1.2 October 1, 2008
- Version 2.0 October 2010
- Version 3.0 November 2013
- Version 3.1 April 2015
- Version 3.2 April 2016
- Version 3.2.1 May 2018



# **Lifecycle Changes to PCI DSS**



https://www.pcisecuritystandards.org/pdfs/pci\_lifecycle\_for\_changes\_to\_dss\_and\_padss.pdf



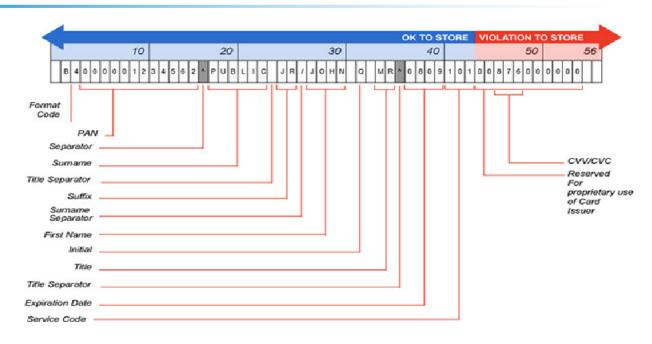
#### The Basics - Your Credit Card





### The Basics - What is "Card Data"

#### Track 1 Data



# The Basics – How Card Processing Works Cardholder Consumers purchasing goods either as a "Card Present" or "Card Not Present" transaction Receives the payment card and bills from the issuer

#### Issuer

Bank or other organization issuing a payment card on behalf of a Payment Brand (e.g.

MasterCard & Visa)

Payment Brand issuing a payment card directly (e.g. Amex, Discover, JCB)

#### Merchant

Organization accepting the payment card for payment during a purchase

#### Acquirer

Bank or entity the merchant uses to process their payment card transactions

Receive authorization request from merchant and forward to Issuer for approval

Provide authorization, clearing, and settlement services to merchants

Acquirer is also called:

Merchant Bank

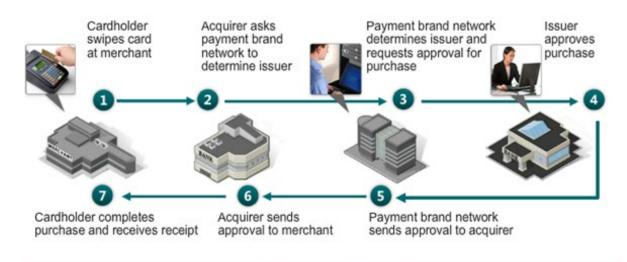
ISO (sometimes) independent sales organization

Payment Brand - Amex, Discover, JCB

Never Visa or MasterCard



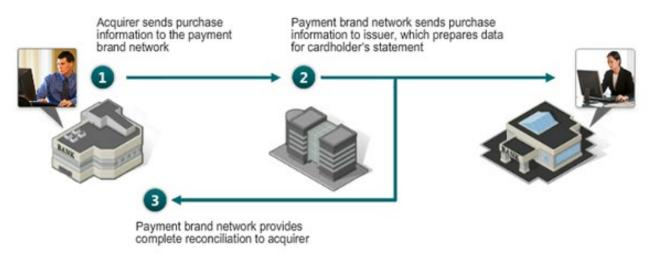
#### **The Basics - Authorization**



#### Authorization (Time of Purchase)

- Merchant requests and receives authorization from the Issuer to allow the purchase to be conducted.
- Authorization Code is provided.

# **The Basics - Clearing**

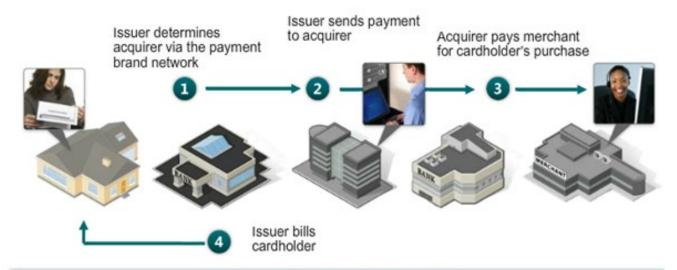


#### Clearing (Usually within one day)

Acquirer and Issuer exchange purchase information



#### **The Basics - Settlement**



#### Settlement (Usually within two days)

- Acquirer pays merchant for cardholder purchase
- Issuer bills cardholder

#### **Merchants and Service Providers**

#### Merchant

 Entity that accepts payment cards bearing the logos of any of the five members of PCI SSC as payment for goods and/or services.

#### Service Provider

 Business entity that is not a payment brand, directly involved in the processing, storage, or transmission of cardholder data. This also includes companies that provide services that control or could impact the security of cardholder data.

### **PCI Merchant Levels**

Merchant Level	Merchant Definition	Compliance
Level 1	More than 6 million V/MC transactions annually across all channels, including e-commerce	Annual Onsite PCI Data Security Assessment, Quarterly Network Scans, Annual External and Internal Penetration Testing
Level 2	1,000,000 – 5,999,999 V/MC transactions annually	Annual Self Assessment Questionnaire, Quarterly Network Scans, Annual External and Internal Penetration Testing
Level 3	20,000 – 1,000,000 V/MC e-commerce transactions annually	Annual Self Assessment Questionnaire, Quarterly Network Scans, Annual External and Internal Penetration Testing
Level 4	Less than 20,000 e-commerce V/MC transactions annually, and all merchants across channel up to 1,000,000 VISA transactions annually	Annual Self Assessment Questionnaire, Quarterly Network Scans, Annual External and Internal Penetration Testing



#### **PCI Service Provider Levels**

Service Provider Level	Service Provider Definition	Compliance
Level 1	VisaNet processors or any service provider that stores, processes and/or transmits over 300,000 transactions per year.	Annual Onsite PCI Data Security Assessment, Quarterly Network Scans, Annual External and Internal Penetration Testing, Quarterly Wireless Testing
Level 2	Any service provider that stores, processes and/or transmits less than 300,000 transactions per year.	Annual Self Assessment Questionnaire, Quarterly Network Scans, Annual External and Internal Penetration Testing, Quarterly Wireless Testing

#### **Complying with PCI**

#### **Compliance VS. Certification (reporting)**

Every organization that stores, processes, or transmits credit card data needs to comply with all DSS standards.

Depending on the type and size of the organization you must annually certify compliance utilizing either a self assessment questionnaire (SAQ) or independent third party review and Report on Compliance (ROC).

#### **PCI DSS Self-Assessment Questionnaire (SAQ)**

The PCI DSS SAQ consists of two components:

- 1. Questions corresponding to the PCI DSS requirements
  - Appropriate to service providers and merchants
- 2. Attestation of Compliance
  - Organization certification of eligibility to perform and have performed the appropriate Self-Assessment. The correct Attestation will be packaged with the SAQ selected.

# Types of Self Assessment Questionnaires

### There are eight SAQ categories:

A Card-not-present (e-commerce or mail/telephone-order) merchants, all cardholder data functions outsourced. This would never apply to face-to-face merchants.

**B Imprint-only** merchants with no electronic cardholder data storage, or standalone, dial-out terminal merchants with no electronic cardholder data storage

**C-VT** Merchants using **only web-based virtual terminals**, no electronic cardholder data storage

**C** Merchants with **payment application systems connected to the Internet**, no electronic cardholder data storage

**D** All other merchants not included in descriptions for SAQ types A through C above, and all service providers defined by a payment brand as eligible to complete an SAQ.



# Types of Self Assessment Questionnaires

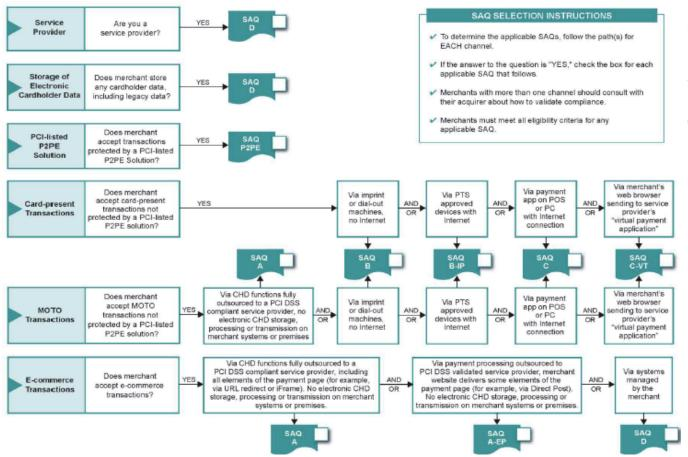
**P2PE** Merchants who have implemented a validated Point-to-Point Encryption Solution that is listed on the PCI SSC website (Not applicable to e-commerce channels)

**A-EP** E-commerce merchants who outsource all payment processing to PCI DSS validated third parties, and who have a website(s) that doesn't directly receive cardholder data but that can impact the security of the payment transaction. No electronic storage, processing, or transmission of any cardholder data on the merchants systems or premises. (applicable only to e-commerce channels)

**B-IP** Merchants using only standalone, PTS-approved payment terminals with an IP connection to the payment processor, with no electronic cardholder data storage.



#### Which SAQ Best Applies to My Environment?



https://www.pcisecuritystandards.org/documents/SAQ\_InstrGuidelines\_v3-1.pdf



# How to Scope a PCI DSS Assessment

How does the organization receive card holder data?	
How many applications store, process, or transmit cardholder data?	
How many databases platforms are used to store cardholder data	
(e.g. Oracle, MS SQL, DB2)?	
How many servers are used to store, process or transmit	
cardholder data?	
What are the operating systems for each of the servers (e.g. MS,	
UNIX, Linux, AS400, etc)?	
Is there segmentation between the systems with cardholder data	
and the rest of the network?	
How is segmentation achieved (e.g. VLAN, Firewall, etc)?	
How many Internet, DMZ, or segmentation firewalls are in place?	



### How to Scope a PCI DSS Assessment

Is wireless technology in use anywhere on the network? If so, in how many locations?	
Is cardholder data transmitted over wireless devices at any point?	
Are payment card transactions accepted through a web server?	
Is PAN or other cardholder data stored on the POS systems for any	
length of time?	
How many data centers store, process or transmit cardholder	
data?	
How many call centers store, process or transmit cardholder data?	
Is any part of the environment outsourced?	
Are there third parties, outsourcers, or business partners	
connected to the network?	



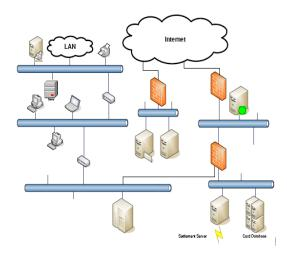
# Overview – PCI DSS – "Digital Dozen"

#### PCI Data Security Standard - High Level Overview

Build and Maintain a Secure Network and Systems	1. 2.	Install and maintain a firewall configuration to protect cardholder data  Do not use vendor-supplied defaults for system passwords and other security parameters
Protect Cardholder Data	3. 4.	Protect stored cardholder data Encrypt transmission of cardholder data across open, public networks
Maintain a Vulnerability Management Program	5. 6.	Protect all systems against malware and regularly update anti-virus software or programs  Develop and maintain secure systems and applications
Implement Strong Access Control Measures	7. 8. 9.	Restrict access to cardholder data by business need to know Identify and authenticate access to system components Restrict physical access to cardholder data
Regularly Monitor and Test Networks	10. 11.	Track and monitor all access to network resources and cardholder data Regularly test security systems and processes
Maintain an Information Security Policy	12.	Maintain a policy that addresses information security for all personnel

# PCI DSS – Build & Maintain a Secure Network

		Goals	PCI DSS Requirements	18 Clifto
1		Build and Maintain a Secure Network	Install and maintain a firewall configuration to protect cardholder data	(C)
	1		Do not use vendor-supplied defaults for system passwords and other security parameters	]



#### Default password lists:

- http://www.phenoelit-us.org/
- http://www.cirt.net/passwords
- www.google.com
  - "default password"

# PCI DSS – Build & Maintain a Secure Network

#### Requirement 1

#### Build and Maintain a Secure Network and Systems

REQUIREMENT 1: Install and maintain a firewall configuration to protect cardholder data

- Firewalls control traffic between an entity's internal networks and untrusted networks, as well as traffic into and out of sensitive areas such as the entity's cardholder data environment.
- Firewalls examine and control all network traffic while blocking transmissions that do not meet the specified rules that exist within the firewall's configuration settings.
- All systems within the cardholder data environment must be protected from unauthorized access from any untrusted networks, and firewalls play a key role in providing such protection.

**Note:** Other system components may provide firewall functionality, as long as they meet the minimum requirements for firewalls as defined in Requirement 1.



# PCI DSS – Build & Maintain a Secure Network

#### Requirement 2

#### Build and Maintain a Secure Network and Systems

REQUIREMENT 2: Do not use vendor-supplied defaults for system passwords and other security parameters

The controls covered in Requirement 2 include:

- · Not using vendor-supplied default passwords,
- · Utilizing system configuration standards for all components,
- · Maintaining an inventory of system components, and
- Ensuring all non-console access to network devices, servers, and other components is encrypted.



### PCI DSS - Protect Cardholder Data

	Goals	PCI DSS Requirements	18 Clift
2	Protect Cardholder Data	Protect stored cardholder data	©20
		Encrypt transmission of cardholder data across open, public networks	

- Minimize storage
- Implement data retention and disposal policies
- Do NOT store sensitive authentication data
- Mask displayed PAN
- Render PAN unreadable where stored
- Protect cryptographic keys
- ADDITION: NEVER send unprotected PAN by end user messaging (email, chat, IM, etc...)

### PCI DSS - Protect Cardholder Data

#### Requirement 3

#### Protect Cardholder Data

REQUIREMENT 3: Protect Stored Cardholder Data

- Protect stored data; specifically primary account numbers (PANs) and sensitive authentication data (SAD).
- Minimize risk associated with the storage of cardholder data.

If you don't need it, don't store it!



### PCI DSS - Protect Cardholder Data

#### Requirement 4

#### Protect Cardholder Data

REQUIREMENT 4: Encrypt transmission of cardholder data across open, public networks

- Protection of cardholder data during transmission over networks that may be easily accessed or breached by malicious individuals.
- Minimize risk associated with transmission of cardholder data over open, public networks.



# PCI DSS – Maintain Vulnerability Mgmt Program

	Goals	PCI DSS Requirements	18 Clift
	Maintain a Vulnerability Management Program	5. Use and regularly update anti-virus software or programs	@203
3		Develop and maintain secure systems and applications	

- "Use anti-virus..."
- Secure software development and change control...
- Secure build checklists:
  - CIS offers vendor-neutral hardening resources
     <a href="http://www.cisecurity.org/">http://www.cisecurity.org/</a>
  - Microsoft Security Checklists
     <a href="http://www.microsoft.com/technet/archive/security/chklist/default.mspx?mfr=true-http://technet.microsoft.com/en-us/library/dd366061.aspx">http://technet.microsoft.com/en-us/library/dd366061.aspx</a>
  - PA-DSS "certified" applications will have an Implementation Guide

# PCI DSS – Maintain Vulnerability Mgmt Program

### Requirement 5

### Maintain a Vulnerability Management Program

REQUIREMENT 5: Protect all systems against malware and regularly update anti-virus software or programs

- Protection from malicious software
- Ensure proper use of anti-virus technologies to minimize the risks associated with malicious code



# PCI DSS – Maintain Vulnerability Management Program

### Requirement 6

### Maintain a Vulnerability Management Program

REQUIREMENT 6: Develop and maintain secure systems and applications

- Protection from exploitation of vulnerabilities
- Develop secure applications and systems
- Ensure security patches and secure system and application configurations are managed properly



	Goals	PCI DSS Requirements	18 Clifto
	4 Implement Strong Access Control Measures	7. Restrict access to cardholder data by business need-to-know	©20
4		Assign a unique ID to each person with computer access	
		Restrict physical access to cardholder data	

- Principle of minimum access and least privilege
- Unique IDs (→ NO shared IDs)
- Long/strong passwords, password controls, strong authentication
- Password protected screen saver time outs (15 min)
- Limit and monitor physical access
- Secure storage and tracking of media

nLarsonAllen LLP

# PCI DSS – Implement Strong Access Controls

#### Requirement 7

#### Implement Strong Access Control Measures

REQUIREMENT 7: Restrict access to cardholder data by business need to know

- · Control all access to cardholder data.
- Ensure only individuals with a business or job "need to know" are granted access.



# PCI DSS – Implement Strong Access Controls

### Requirement 8

### Implement Strong Access Control Measures

REQUIREMENT 8: Identify and authenticate access to system components.

- Assign a unique ID and authentication to each person with access.
- Ensures that individuals are uniquely accountable for their actions.



# PCI DSS – Implement Strong Access Controls

### Requirement 9

#### Implement Strong Access Control Measures

REQUIREMENT 9: Restrict physical access to cardholder data

- Control physical access to all systems in the CDE that store, process, or transmit cardholder data.
- For Requirement 9, "onsite personnel" refers to full-time and parttime employees, temporary employees, contractors, and consultants who are physically present on the entity's premises.
- A "visitor" refers to a vendor, guest of any onsite personnel, service workers, or anyone who needs to enter the facility for a short duration, usually not more than one day.
- "Media" refers to all paper and electronic media containing cardholder data.



# ©2018 CliftonLarsonAllen LLP

# PCI DSS – Regularly Monitor and Test Networks

	Goals	PCI DSS Requirements	18 Clifto
F	Regularly Monitor and Test Networks	10. Track and monitor all access to network resources and cardholder data	©201
5		11. Regularly test security systems and processes	

- Process, system, and application logging
- Secure the audit logs
- Review and retain audit logs
- Regular testing:
  - Quarterly\*: Wireless testing & Vulnerability scanning
  - Annual\*: Penetration testing
- IDS/IPS and
- File integrity monitoring

# PCI DSS – Regularly Monitor and Test Networks

### Requirement 10

### Regularly Monitor and Test Networks

REQUIREMENT 10: Track and monitor all access to network resources and cardholder data.

Logging mechanisms and the ability to track user activities are critical in preventing, detecting, or minimizing the impact of a data compromise. The presence of logs in all environments allows thorough tracking, alerting, and analysis when something does go wrong.



# PCI DSS – Regularly Monitor and Test Networks

### Requirement 11

### Regularly Monitor and Test Networks

REQUIREMENT 11: Regularly test security systems and processes.

Test system components, applications, processes, and security controls to ensure the current environment is secure from all known vulnerabilities, threats, attack-vectors, etc.



# PCI DSS – Maintain Information Security Policy

	Goals	PCI DSS Requirements	0
6	Maintain an Information Security Policy	12. Maintain a policy that addresses information security for employees and contractors	

Section	Control Domain
Section 1	Organization Administration
Section 2	Vendor Administration
Section 3	Technical Infrastructure Administration
Section 4	Data Administration
Section 5	Software Administration
Section 6	Application Administration
Section 7	User Account Administration
Section 8	IT Operations & Support Administration
Section 9	Physical Environment Administration
Section 10	Incident Response – Business Continuity – Disaster Recovery



# DSS 3.2 to DSS 3.2.1 Highlighted Changes

- Addressed minor punctuation and format issues.
- SSL/early TLS migration effort, as the migration date of July 1, 2018 has passed.

- PCI DSS continues to be updated to be relevant to known risks.
  - PCI Software Security Framework (PCI SSF)



# How PCI Relates to Credit Unions

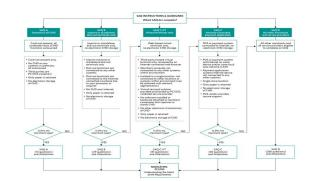
WEALTH ADVISORY | OUTSOURCING | AUDIT, TAX, AND CONSULTING

### **Exercise**

- Think about how your credit union stores, processes, or transmits credit card information
- Think in terms of the steps/stages followed
  - Examples:
    - Accept payment information over the phone
    - ♦ Members make payments online
    - Receive payment information in the mail
    - Member statements are sent/stored/reviewed by member services reps
- End Goal is to understand "where the card data lives"

### **Understand Where Your Data Lives**

- Develop data inventory
  - Payment/data flow
  - Where static data resides



- Who is mining data and for what purposes
- Understand how the back up system works

# Exercise (repeat...)

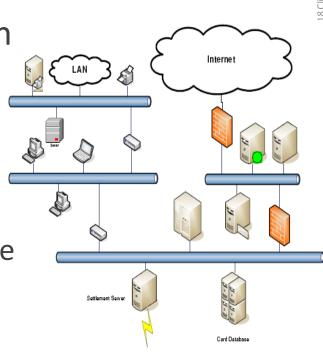
- Do you accept CC payment "in-person"?
- Do you accept CC payment over the phone?
- Do you accept CC payment via a website?
- Do you rely on a 3<sup>rd</sup> party/vendor to host or manage any of your data systems?
- Do you store or process CC data for someone else?
- Do you have instant issue capabilities?
- Are ATMs "on your network"?

### **Most Significant Challenges to PCI Compliance?**

- 7. Identify where card holder data is "stored"
- 6. Compare current control requirements to PCI identify overlaps and gaps
- 5. Secure application development/compliance
- 4. Vulnerability management and remediation
- 3. Secure standard configuration management
- 2. Network segmentation
- 1. Operational maturity:
  - Disciplined adherence to policies and procedures
  - Mature documented exception management process

Isolation/segmentation is difficult

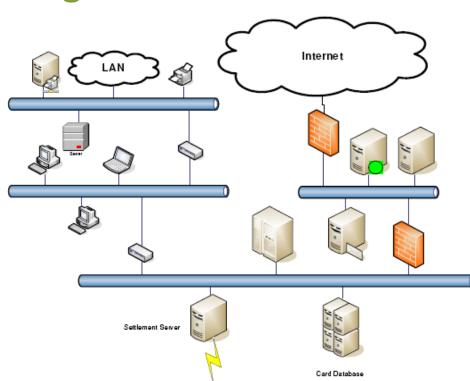
- Everything talks with the core
- This makes all systems on the network in scope



# **Exercise - Segment Your Network**

- What is inscope here?
- NOTHING
- Firewalls
- Servers
- > PCs
- Everything

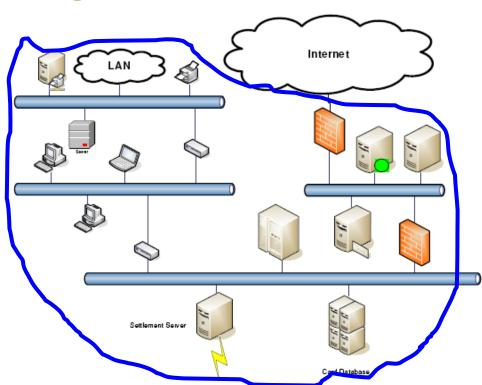
Why?



# **Exercise - Segment Your Network**

- What is inscope here?
- NOTHING
- > Firewalls
- Servers
- > PCs
- Everything

• Why?

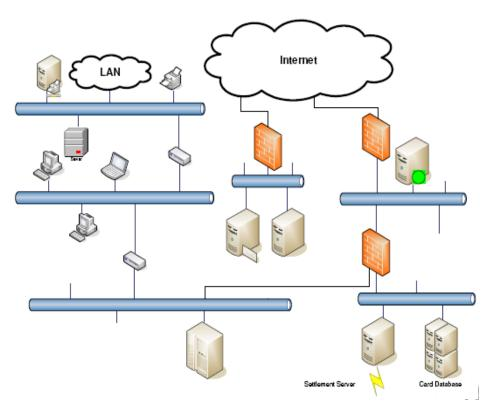


# **Segment Your Network**

What is inscope here?

- **≻NOTHING**
- > Firewalls
- **≻**Servers
- **≻**PCs
- **≻**Everything

Why?

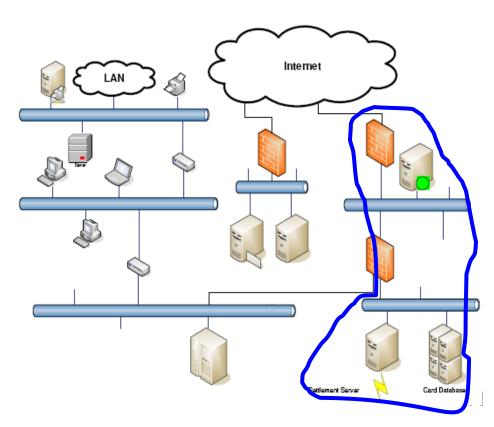


# **Segment Your Network**

What is inscope here?

- **≻**NOTHING
- > Firewalls
- **≻**Servers
- **≻**PCs
- **≻**Everything

Why?



- Reports (PDF, XLSX, etc.) contain PAN
  - Core/vendor software generates reports with PAN data
  - These reports exist in email and on network file shares

Data warehouse and analytics...

- Card data is received over the phone
  - Service center records phone calls
  - Phone calls contain PAN data

- Vendor software doesn't follow PCI guidelines
  - Instant issue systems store SAD
  - Vendor software stores clear-text PAN
  - Etc.

- Members have old systems
  - Credit Union wants to support legacy (non-compliant) protocols for members with old PCs

### **Summarize**

- 1. Credit unions need to be PCI compliant
- 2. There is no "PCI Police" looking for you
- 3. Some examiners are starting to ask about compliance status
- 4. Most Credit Unions are both Merchants and Service Providers
  - Could be Level 1 or Level 2 service provider


### **Summarize**

- 5. You need to complete SAQ-D
  - All 400+ controls are in scope and need to be reviewed
- 6. You most likely are not compliant right now
- 7. Start the process to self-assess your own compliance status

### **Summarize**

### 8. Where to start?

- Identify where card data lives and how it flows through environment
- Update policies and processes to address
   PCI requirements
- Follow PCI Prioritized Approach



# **Questions?**







"Information technology and business are becoming inextricably interwoven. I don't think anybody can talk meaningfully about one without talking about the other." -Bill Gates

Randy Romes, CISSP, CRISC, CISA, MCP, PCI-QSA Managing Principal – Cybersecurity Services Team

randy.romes@CLAconnect.com 612.397.3114 – office 612.554.3967 - cell







